













2002 Annual Report

To

Mayor, John O. Norquist Members of the Common Council The Board of Zire and Police Commissioners and The Citizens of Milwaukee



MILWAUKEE POLICE DEPARTMENT

749 WEST STATE STREET

MILWAUKEE, WISCONSIN 53233

414 • 933 • 4444

HTTP://WWW.MILWAUKEEPOLICE.ORG



-

Message from Chief Arthur L. Jones	Page 3
Command Staff Members	Page 4
Operations / Administration Commanders	Page 5
Organizational Chart	Page 6
Office of the Chief	Pages 7 – 9
Patrol Bureau / Police Districts	Pages 10 – 16
Community Services Division	Pages 17 – 18
Special Operations Bureau	Pages 19 – 22
Criminal Investigation Bureau	Pages 23 – 25
Technical Services Bureau	Pages 26 – 30
Administration Bureau	Pages 31 – 34
Training Bureau	Pages 35 – 36
Crime Statistics	Pages 37 – 44

Message from the Chief



Arthur L. Jones Chief of Police Cylt is with great pleasure that I present to you the Milwaukee Police Department's 2002 Annual Report. Public Safety is of great importance to the men and women of the Milwaukee Police Department. This report will detail their commitment and the commitment of several community based organizations to reduce crime and enhance the quality of life in our neighborhoods.

Members of the Department collaborated with the Milwaukee County District Attorney's Office, Milwaukee Women's Center, Task Force on Family Violence, Wisconsin Humane Society, Child Protection Center, Milwaukee County Department on Aging, Legal Action of Wisconsin, Sojourner Truth House, Latina Resource Center and the Judicial Oversight Initiative to implement a comprehensive plan to eradicate family violence and its effect on our community. This collaboration resulted in a renewed effort to prevent family violence.

The Department's ability to promptly respond to and address problem areas was greatly enhanced with the addition of improved technological capabilities. Some of the new technological enhancements include Wide Area Network, Automated Fingerprint Identification System, Computer Imaging, Computer Aided Dispatch and Records Management System. This technology will unquestionably increase officer availability and efficiency.

Members of the Milwaukee Police Department will continue to work with the community to develop comprehensive initiatives and strategies to reduce crime and enhance the quality of life in our community.

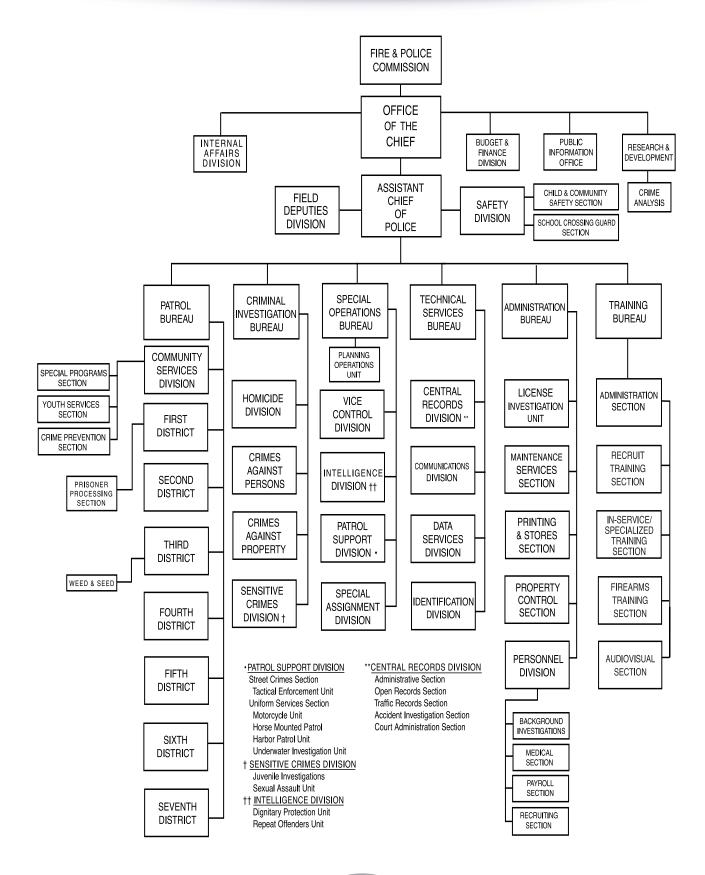
Attui Jours



Chief of Police	
Assistant Chief of Police	
Deputy Chief of Police – Patrol Bureau	Dale T. Schunk
Deputy Chief of Police – Criminal Investigation Bureau	Leslie T. Barber
Deputy Chief of Police – Special Operations Bureau	Monica E. Ray
	-
Deputy Inspector – Administration	
Commander – Internal Affairs Division	Steven M. Settingsgaard
Commander – Technical Services Bureau	Mark A. Meyer
Deputy Inspector – Training Bureau	
Deputy Inspector – Field Deputies Division	
Deputy Inspector – Field Deputies Division	Oscar O. Perez
Deputy Inspector – Field Deputies Division	Gregory P. Thompson
Captain – District One	0,00
Captain – District Two	
Captain – District Three	Glen Frankovis
Captain – District Four	Denita Ball
Captain – District Five	Vicent Flores
Captain – District Six	Gary L. Meyer
Captain – District Seven	
Captain – Data Services	
Captain – Internal Affairs Division	Mary Hoerig
Captain – Community Services	Debra Davidoski
Captain – Central Records	Anthony R. Hendricks
Captain – Communications Division	James Galezewski
Captain – Identification Division	
Captain – Training Bureau	
oup can be a set of a	
Captain – SOB – Vice Control Division	
Captain – SOB – Intelligence Division	Robert Puente
Captain – SOB – Patrol Support Division	Richard P. Oliva
Captain – SOB – HIDTA	Gregory Habek
Captain – CIB – Homicide Division	Brian O'Keefe
Captain – CIB – Crimes Against Persons	
Captain – CIB – Crimes Against Property	
Captain – CIB – Early Shift Commander	
Captain – CIB – Late Shift Commander	
Captain – CIB – Sensitive Crimes Division	
Personnel Administrator	Valarie Watson
Chief's Adjutant – Staff Assistant Senior	Heidi M. Hendricks
Budget and Administration Manager	
Printing and Stores Supervisor – Printing and Stores Section	
Building and Fleet Maintenance Manager – Maintenance Services Section	
Safety Director – Safety Division	
Administrative Lieutenant – Special Assignment Division	
Administrative Lieutenant – Special Assignment Division	
Police Payroll Supervisor – Payroll Section	
Lieutenant of Police – Property Control Section	



Organization Chart



Office of the Chief



The Office of the Chief consists of the Internal Affairs Division, Budget and Finance Division, Public Information Office, and Research and Development. These entities perform a variety of staff functions and report directly to the Chief of Police.

Heidi M. Hendricks Staff Assistant – Senior



Steven M. Settingsgaard Commander—Internal Affairs Division



Captain of Police—Internal Affairs Division

Internal Affairs Division

The Internal Affairs Division is responsible for investigating complaints against all Department members. Complaints stem from citizens or other Department members and may include allegations of criminal conduct or violations of Department rules. During 2002, in addition to investigating complaints, members assigned to the Internal Affairs Division created and administered a training curriculum for new supervisors that aided in the proper reporting and processing of complaints.

Internal Affairs Division Clearance Rate

 Internal investigations were cleared within 164 days from the time the complaint was received, compared to 243 days in 2001. This was a 33% reduction.

Number of Complaints/Allegations

- In 2002, the Internal Affairs Division received 1,421 complaints and 2,377 allegations compared to 1,704 complaints and 2,639 allegations in 2001.
- Statistics kept by the Internal Affairs Division indicate an approximate 47% decrease in complaints received by the District Stations between 2001 and 2002.
- In 2002, there was an 8% reduction in the number of criminal cases that were

investigated. Totals indicate that there were 351 criminal cases investigated in 2002 compared to 381 in 2001.

Most Investigated Rule Violations

- 3/250.35 (A) Failure to notify dispatcher in change of status or location.
- 2/115.00 Failure to properly investigate/Failure to be efficient.
- 2/225.00 Failure to appear in court.
- 2/165.00 Late for Duty

New Training Curriculum

 The Internal Affairs Division established a successful training curriculum for new supervisors, which was presented during new supervisors training at the Police Academy in late 2002.

Personnel Investigative Envelope (Pie)

- In an effort to improve the completion time on internal investigations, and to assist supervisors in submitting complete investigations, the Internal Affairs Division developed the Personnel Investigative Envelope (PIE).
- Investigators using the PIE will have a readily available checklist of documents required before turning in their preliminary investigative reports.

7





Budget & Finance Division

The Police Department relies on four sources of funding:

The city's operating budget

This is the amount of the property tax supported budget that is allocated to the Police Department. A full 93% of this budget funds salaries. Clearly, this makes other sources of funds crucial to acquiring the equipment and technology necessary to making Department employees more efficient and effective.

Capital Projects

The City borrows money for large, one-time projects with a long useful life. In 2002, the Department received \$4.0 million to complete the technology for the Data & Communications Center, \$1.5 million to purchase an Automated Fingerprint Identification System (AFIS) and \$2.1 million to continue remodeling of the Police Administration Building.

Budget and Finance Division

The Budget & Finance Section oversees the Department's accounting, budgeting and purchasing activities. The Budget & Finance Section's goal is to provide the best possible support to the Department in its quest to reduce grime and enhance the quality of life in Milwaukee.

City Tax-Supported Operating Budget	2001	2002
Salary	\$120,762,252	\$120,577,238
Equipment, Services, Supplies	\$10,855,762	\$10,903,423
Non-Budgeted Sources of Funds		
Capital Projects	\$9,693,544	\$9,862,914
Asset Forfeiture Funds	\$495,980	\$849,000
State and Local Grants (non-salary)	\$5,050,708	\$7,684,253
Total Police Department Funding	\$146,858,241	\$149,876,828

State and Local Grants

In 2002, the Department was awarded \$4.7 million in grant funding for equipment and new technology (this includes \$3.8 million dollars for replacement of the MPD's 1970's era radio system).

Asset Forfeiture Funds

Federal courts award as much as 80% of the funds seized in drug-related arrests to the arresting Department which, in turn, may spend those seized funds on any law enforcement purpose, subject to federal guidelines. The Milwaukee Police Department uses these funds to supplement its operating expenditures in areas such as training, tactical equipment and other specialized law enforcement needs.

Office of the Chief

Public Information Office

The Public Information Office (PIO) disseminates information to the public

and interdepartmentally using various methods. The PIO's objective is to

inform, educate and expound on a wide range of topics.

Crime Analysis

The Crime Analysis Section is a sub-component of the Research and Development Section for the Office of the Chief. A sergeant and five police officers are assigned to the unit.

Members assigned to the Crime Analysis Section use desktop computers and GIS software to geographically encode crime information obtained from our department's mainframe database. The data is overlaid on an electronic city map to clearly depict what geographic areas are most impacted by crime.

The Crime Analysis Section produced numerous documents consisting of maps, power point slides and statistical reports. The reports provide crime data visualization that makes it easier to detect emerging geographical crime patterns. District and bureau commanders use the crime maps to determine what resources and deployment strategies to use in order to address crime problems. The results of the strategies are evaluated during weekly crime analysis meetings to determine the effectiveness of crime reduction initiatives, resource allocation, and saturation patrols.

Additionally, the Crime Analysis Section processed special requests for maps and statistical data and provided support to other Department entities.

Research and Development

Members assigned to the Research and Development Section perform a variety of staff functions for the Chief of Police. Duties include drafting all of the Department rules and standard operating procedures, maintenance of the Department's website, vehicle seizures, and research of police technology.



Camela K. Roberts Safety Director—Safety Division

Safety Division

The Safety Division is responsible for programs relating to safe driving, as well as school programs promoting safety to students. Members of the Safety Division coordinate federal grants for traffic enforcement, as well as administer the defensive driving classes and the School Crossing Guard Program. The Safety Division monitors and maintains statistics on vehicle collisions, injuries and fatalities.

During 2002, the Safety Division participated in the following campaigns:

- Operation ABC Mobilization-"America Buckles Up Children"
- National Drunk and Driving Prevention Month

- International Walk Our Children To School Day
- Neighborhood Speed Sign Program
- "Click It! Why Risk It?"

Regarding the Public Passenger Vehicle Test and Defensive Driving Courses:

- 46 classes were held
- 1,099 participants in the Defensive Driving Courses
- 381 participants took the Public Passenger Vehicle Test
- \$30,428 collected in fees



Dale T. Schunk Deputy Chief—Patrol Bureau



Gregory Moore Captain of Police



District One / Colice Administration Building 749 West State Street, Milwaukee, WI 53233

The Uniform Patrol Bureau is the largest and most visible component of the Milwaukee Police Department. Members assigned to the Patrol Bureau provide a variety of services to the community. The crime reduction and prevention efforts of the Uniform Patrol Bureau Help to Stabilize Neighborhoods and increase the quality of life in the city.

District One

During 2002, the officers and supervisory staff at District One performed admirably and met or exceeded several goals, including:

- 6.4% decrease in part one crimes
- 8% decrease in crime within the Crime Reduction Area.
- Improved relationships with the various organizations, associations and business groups in the downtown area.

Several "Safe Street Initiatives" were conducted in District One with the most successful being "PATCH", Police Against Truancy and Crime – For Higher Education. This initiative resulted in the following activity:

- 540 Truants
- 123 City arrests
- 44 State arrests
- 15 Shoplifters

- 1 C.C.W Gun
- 2 C.C.W Knife
- 1,075 Field Interviews
- 1,251 Business Contacts
- 730 Parking Citations
- Numerous other citations
- The discovery of five cases of child neglect, as a result of follow up investigations.

The following goals were met:

- A "Safe Streets" operation that revealed a large problem of downtown employees misusing handicap permits.
- The Prisoner Processing Section has improved the booking process of both adults and juveniles on all shifts.
- Total prisoner conveyances were 26,429.

PERSONS PROCESSED AT THE PRISONER PROCESSING SECTION DURING 2002

MONTH	ADULT MALE	ADULT FEMALE	JUVENILE MALE	JUVENILE FEMALE	TOTAL
JANUARY	626	453	105	19	1203
FEBRUARY	550	353	78	12	993
MARCH	646	452	61	18	1177
APRIL	596	388	67	11	1062
MAY	596	455	79	8	1138
JUNE	653	404	104	26	1187
JULY	682	368	85	10	1145
AUGUST	613	418	98	11	1140
SEPTEMBER	658	417	83	16	1174
OCTOBER	639	432	110	9	1190
NOVEMBER	568	360	68	16	1012
DECEMBER	580	319	62	16	977
TOTAL	6,827	4,500	938	156	12421





CAndre Williams Captain of Police District Two

WING 2002, DISTRICT TWO PARTICIPATED IN SEVEN DIRECTED PATROL MISSIONS. THE DIRECTED PATROL MISSIONS EFFECTIVELY REDUCED ROBBERIES, BURGLARIES, AUTO THEFTS, VIOLENT GRIME AND OTHER QUALITY OF LIFE OFFENSES. MEMBERS ASSIGNED TO DISTRICT TWO WORKED WITH DILIGENCE TO IMPROVE THE QUALITY OF LIFE IN NEIGHBORHOODS BY ABATING IN EXCESS OF 100 NUISANCE PROPERTIES.



District Swo 245 W. Lincoln Avenue, Milwaukee, WI 53207

The seven directed patrol missions resulted in the following:

- 606 State Arrests
- 1,466 City Arrests
- 10,897 Field Interviews
- 3,026 Traffic Citations
- 949 Warning Cards
- 1,337.00 grams of Marijuana Seized
- 304.53 grams of Cocaine Seized
- 1.37 grams of Heroine Seized
- 37 Loitering-Drug Related Arrests
- 7 Guns Recovered
- 2 other Weapons Recovered
- 107 Curfew Violations
- 118 Public Drinking Citations

• 46 Burglaries Cleared

*A database for daybook entries was implemented in the shift commander's office. Major crimes can be accessed for crime trend analysis, reducing between 12 - 20 hours per week normally used for data entry and analysis. A separate database was created for tracking wanted suspects, gang members, missing persons, and persons on probation and parole in District Two.

*Crime trend and crime prevention information was disseminated to parts of the community when a trend or pattern developed in a geographical area of the community. Utilization of "Community Partners", neighborhood associations, community based organizations, and the religious community helped to distribute this information on a weekly basis.

*Weekly contact occurred between the district community liaison officers, squad officers, Community Partners, Block Watch captains, Probation and Parole personnel, business association representatives, community based organizations and several other social service agencies to discuss distribution of crime prevention and crime trend information.



Glen Trankovis Captain of Police

District Three

District Three operates out of the new District Three / Communications Operations Center located at 2333 N. 49th Street. A satellite of District Three, known as Avenues West, is located at 2100 W. Wells Street.

Very early during 2002, operational changes were incorporated to include a realignment of squad patrol areas and the establishment of several foot patrols in selected areas to address crime and nuisance problems. In addition, a District Area Saturation Patrol (ASP) unit was created. The ASP unit is primarily responsible for saturating "Hot Spot" areas throughout the District while the majority of District Three squad officers address the daily calls for service. ASP units also conduct Safe Streets Initiatives with members of the Vice Control Division's District Knock and Talk teams. A District Three School Squad was added to further enhance lines of communication with school administrators, to provide consistent enforcement and to allow squads the opportunity to respond to demands for service. These changes contributed to improved and timely service from our officers.

Below are the results of the Third District crime fighting strategies during 2002:

- 48% reduction in homicides
- 42.8% reduction in shooting incidents
- 18.2% reduction in aggravated assaults
- 19.6% reduction in forcible sex offenses
- 17.5% reduction in burglary incidents
- 6.3% reduction in theft offenses
- 1.1% reduction in robbery incident
- 2.7% reduction in arson incidents
- 8.1% reduction in major crimes



District Three / Communications Center 2333 North 49th Street, Milwaukee, WI 53210



Denita (Ball Captain of Police

Querall, 2002 was a productive and successful year for the members of the Fourth District. Their efforts demonstrate their commitment and dedication to the community in which they serve.

District Four

Below is a list of some of District Four's accomplishments for 2002:

- Crime was successfully reduced by 25% due in part to the Targeted Investment Neighborhood (TIN) and Catalytic Project Areas (CPA) crime initiatives.
- As part of the Holiday Presence Directed Patrol Mission, 3,700 business contacts were made, over 1,300 parking citations were issued and 74 persons were arrested on 82 state charges and 92 violations.
- Successfully addressed cruising in District Four
- Successfully utilized the nuisance premises ordinance
- In conjunction with District Seven, successfully hosted a National Nite Out, which had over 600 persons in attendance.

- Increased the number of school squads in order to address the increasing number of calls for service in the schools.
- Organized a block watch in the "Woodlands" Condominium area.
- Successfully increased our contact with the Community Learning Centers.
- Alleviated juvenile problems in and around public libraries.
- Successfully fostered a relationship with the Jewish Temples in the District.



District Ecur 6929 W. Silver Spring Dr., Milwaukee, WI 53218



Vincent <u>V</u>6. Vlon Captain of Police

District Five

District Five had many successes during 2002, which included:

Crime Reduction Initiative Area:

- Began in June 2002.
- Encompasses Holton Street to Dr. Martin Luther King Drive, Brown Street to Keefe Avenue.
- Showed 15.3% reduction in crime, as compared to 2001.
- This initiative now includes the 2003 Violent Crimes Task Force.

United South, Weed and Seed Grant:

 Allowed District Five to supplement basic squads facilitating the Area Specific Squads to saturate Hot Spot areas and conduct Safe Street Initiatives.



District Eive 2920 North 4th Street, Milwaukee, WI 53212

Targeted Investment Neighborhood (TIN) & Catalytic Project Area (CPA) Directed Patrol Mission:

- Addressed criminal activities and quality of life issues.
- Included Harambee TIN (E. Clarke to E. Meinecke Avenue, N. 1st to N. Pierce Street), and the Lindsay Heights CPA (Locust to Walnut, N. 16th to N. 11th Streets)
- TIN area had initial 45% reduction of reported offenses; CPA area had a 68% reduction.
- There continues to be over a 30% reduction of reported offenses in these areas.

University of Wisconsin Milwaukee (UWM):

- District Five collaborated with UWM in producing "Slow Down" lawn signs.
- Signs make motorists take notice to slow down in targeted neighborhoods.
- UWM distributed a total of 500 signs citywide.



Garry Meyer Captain of Police

District Six

During 2002, District Six personnel worked to improve the quality of life of our residents.

- The Community Prosecution Project is now underway. The Sixth District houses Assistant District Attorney Jeff Altenburg as part of the project. His presence has been invaluable in dealing with nuisance properties not to mention the rapport that has developed with the officers being able to readily obtain opinions.
- Facilitated a meeting to start dialog between the Asian Community and the Police Department. The meeting was well attended by leaders of the Asian Community and members of the Command Staff.
- Hosted a luncheon to bring together community based organizations and citizens groups to improve communication not just between the organizations and the police, but between the organizations themselves. A second luncheon is planned for this spring.
- Scripted an MPD produced burglary prevention video and worked with the Milwaukee Christian Center's Neighborhood Improvement Project to provide actual demonstrations of residential target hardening techniques.
- The Sixth District Neighborhood Advisory Council produced and distributed a 2003 Crime Prevention Calendar.
- The Sixth District Auxiliary Christmas Program provided food, clothing and gifts to approximately 200 families.

District Six received recognition in the form of awards from the following organizations:

- National Exchange Club Outstanding Citizen Involved in Crime Prevention: Marty Calderon Outstanding Youth Involved in Crime Prevention: Richard McMillan
- U.S. Department of Justice /Federal Bureau of Investigation Director's Community Leadership Award: P.O. Mark Dudenhoefer
- Community Services Division Auxiliary Unit of the Year Sixth District Auxiliaries



District Six 3006 South 27th Street, Milwaukee, WI 53215





Anna Quzinski Captain of Police

District Seven

In 2002, District Seven successfully implemented a new city ordinance that deals with chronic nuisance premises. It is a proactive way to reduce police calls for service at any given address, thus enabling officers to patrol more in their respective areas. This ordinance was utilized to identify over 70 nuisance properties, several drug houses, a gas station, a motel, convenience stores and a nightclub. The deliberate use of the chronic nuisance ordinance resulted in the club losing its license and closing its doors, much to the delight of hundreds of residents adversely impacted by the nightclub.

In 2002, several new crime prevention initiatives were implemented. To combat garage burglaries, the Operation Identification program was initiated whereby residents living in a block watch neighborhood could have their property engraved by the Community Liaison Officer or district auxiliary officers. A new Operation ID sign was developed that is larger and brighter than the stickers that were formerly used.


District Seven strengthened its involvement with community-based organizations and the SDC-Community Partners, which resulted in a district wide clean-up day involving over 30 neighborhoods.

District Seven's National Night Out celebration attracted over 500 residents. District Seven collaborated with the Felmers Chaney Correctional Institute on community events, and inmates from the facility assisted at our clean-up and National Night Out celebration.

16

Through our community education efforts, an additional 25 block watches were started. District Seven assisted in developing business associations, such as Operation Arrow and the 30th Street Industrial Corridor Corporation. Both were named 2002 Outstanding Business Associations of the Year. District Seven block watches bordering Center Street near North 64th Street joined forces with similar groups in Wauwatosa, developing the Park Watch located in Center Street Park. This is the first time two jurisdictions joined forces to plan events and prevent crime.

District Seven auxiliary officers had another outstanding year, donating over 1,300 hours of service to the department. In addition to routine assignments, they started a summertime reading program on the front lawn of the district. Throughout the summer, children walked over from nearby day care centers and listened to stories being read by District Seven personnel. They were given treats and books to take home. Our auxiliaries formed an alliance with the children attending Jackie Robinson Community Learning Center, providing homework helpers, computer monitors and chaperones on field trips.



3626 W. Fond Du Lac Ave., Milwaukee, WI 53216



Debra Davidoski Captain of Police

Community Services Division

The major initiatives of the Community Services Division during 2002 are follows:

- CSD members conducted 108 public appearances on safety and drug awareness issues
- The G.R.E.A.T. Program was completely re-organized in 2002. All G.R.E.A.T. Officers were trained and certified in the new curriculum, which increased from 9 weeks to 13 weeks. Over 3,200 Milwaukee Public School, (MPS) students received instruction and graduated from the 2002 core middle-school curriculum.
- Two hundred eighteen children participated in the G.R.E.A.T. Summer Program during a six-week, program of activities and classroom instruction that reinforced the key concepts taught in the nine-week regular classroom curriculum. The activities included community service projects, field trips, AWANA games (character and team building competitive games) and graduation ceremonies complete with a family picnic.

Police Athletic League (PAL)

Approximately 270 children participated in the PAL "I Play Because I Learn" summer program.

The educational component of the program was conducted at two Milwaukee Public Schools.

Recreational activities were used as incentives and included sports, movies, arcade games and field trips. Over 1,500 children participated in organized sports and other educational activities.

The following goals were met:

Milwaukee Police Athletic League Todd Wehr Center

- The Milwaukee Police Athletic League Todd Wehr Center is nearing completion. An administrator was retained to manage the facility and employees. MPS accepted occupancy and began teaching classes in the building this semester. The PAL Executive Director/Officer relocated from the Training Academy to the new facility and has begun programming responsibilities from there.
- PAL Continues to offer various organized sports, educational and recreational activities. The football season ended October 12 th and basketball leagues are being formed.

Police Officer Auxiliary Program

The Department has 453 auxiliary police officers. Twelve new auxiliary officers completed the basic 32 hour Auxiliary Police Officer Program. Ten auxiliary officers completed the sixteen hour Squad Certification Training. Twenty-five new auxiliaries began training in October.

Auxiliary officers participated in the following events:

- 20 parades/runs
- 21 recruiting events
- Special Olympics
- Wings Circus
- Community Safety Coalition Picnic
- Holiday Food and Gift Drive
- Fireworks in the Park
- Teddy Bear Program at Children's Hospital
- MPD Band Concert

17

United Way Campaign

In 2002, the Community Services Division was responsible for coordination of the United Way Campaign. The CSD provided training in collaboration with Milwaukee Fire Department personnel to all of the Department's solicitors and is managing the solicitation efforts of each division and bureau.

Crime Prevention

In cooperation with the local media, CSD personnel developed a public service announcement pertaining to burglary target hardening. An informational pamphlet pertaining to city ordinances on "safes" was developed for small businesses in collaboration with the Health Department. Officers created and distributed 34 Crime Trend Bulletins. Officers conducted monthly landlord tenant training seminars, conducted quarterly robbery deterrence training seminars for convenience store owners and created a crime trend poster.

Safe and Sound

Officers assigned to the CSD worked a total of 1,151 hours at Safe and Sound Sites. The Safe and Sound grant included a new component involving members of the Police Band. Funding was provided for musical equipment to be shared with children. The program was so popular that the Program Manager for Safe and Sound, Debbie Rodriquez, recommended that the budget for this initiative be doubled in 2003.

Milwaukee Police Band

The band worked in concert with Marquette University to provide instructional clinics to school age children, culminating in a grand concert comprised of students, police officers, college students and guest performers.

Community Services Division

The following accomplishments were met:

- Free concert at the Pabst Theatre
- Conducted 17 grade school interactive performances
- Performed 17 community concerts
- Performed in 12 parades, including the G.R.E.A.T. Circus Parade and Chicago's Thanksgiving Day Parade
- · Five festivals
- Twelve other department sponsored events

School Safety Program

The Community Services Division manages the School Safety Program. District officers assigned to the program attended a two day in-service on how to conduct presentations regarding gun safety, drug abuse/awareness, anger management and conflict resolution. Officers presented the program to 186 schools, 3,700 classes and 84,000 students.

Operation Teddy Bear

During 2002, CSD personnel delivered over 1,000 teddy bears to Children's Hospital. An additional 1,000 were distributed to disabled/mentally challenged adults during the Wings Circus event. Throughout the year, this program coordinates with other divisions and community groups to provide teddy bears to children in crisis.

Community Liaison Officers

CSD officers support the district community liaison officers in several areas. The officers assist with public appearances, operate the talking squad, conduct community meetings, provide literature, and play McGruff, the Crime Dog.

Special Operations Bureau



Monica E. Ray Deputy Chief—Special Operations Bureau



Richard C. Oliva Captain of Police—Patrol Support Division

Street Crimes Section

(Tactical Enforcement Unit)

- 82 Directed Patrol Missions/Saturation Patrols
- 1,247 Daily and Special Events
- 198 Search Warrants executed
- 21 Tactical Deployments
- Training in Bus and Train Assaults

Uniform Services Section

(Motorcycle Unit)

- 8,301 Auto Speed Citations
- 40,564 Other Uniform Traffic Citations
- 8,491 Equipment Violation Citations
- 24,121 Operator License/Vehicle Registration Citations

The Special Operations Bureau supports the activities of the Patrol Bureau. This Bureau is comprised of the Patrol Support Division, Vice Control Division, Intelligence Division, Special Assignment Division, and the Planning and Operations Unit.

Patrol Support Division

The Patrol Support Division is tasked with a variety of duties including directed patrol missions, saturation patrols, dignitary security and special events. In addition to regularly staffed events, the Patrol Support Division provided staffing for the Major League Baseball All Star Game and related events. Members of the Patrol Support Division are trained to respond to Weapons of Mass Destruction incidents and are trained in the use of Level C Hazardous Materials protection suits.

• 15,252 Traffic Warnings

The officers assigned to the Patrol Support Division performed traffic control at 1,247 daily and special events.

Harbor Patrol Unit

Patrols Milwaukee's navigable waterways between April and November

- 1,158 Boater Contacts
- 36 Search and Rescue Operations
- 264 Municipal Citations for Boating Violations
- \$188,109 Department of Natural Resources reimbursement received

Underwater Investigation Unit

Provides search and recovery operations in Lake Michigan, rivers and ponds

- 14 Search & Recovery Operations
- 2 Firearms recovered
- 12 Hand Grenades recovered

Horse Mounted Patrol Unit

Provides routine and special event patrols

- 3,913 hours at Special Events
- 1,606 hours of Routine Patrol
- 713 City Citations/Arrests

- 554 Traffic Citations
- 201 Traffic Warning Cards

Accident Reconstruction Unit

Investigates serious and fatal accidents and provides follow up investigation to hit and run accidents.

- 58 Fatal/Serious Accidents investigated
- 1,209 Hit and Run Accidents investigated, with 906 cleared

Planning and Operations Unit

Evaluates, plans, and coordinates staffing, for all daily and special events

- Planned 1,247 Daily and Special Events
- Processed 927 District Referrals
- Processed 48 EZ Traffic Missions

Special Assignment Division

The Special assignment Division is responsible for providing security for the Mayor's Office and the City Hall complex. Members assigned to the Special Assignment Division continued to work with the Public Safety Ambassadors and the City Hall Security Manager to maintain a safe and accessible municipal government.

Total Patrol Support Activity 2002

174,081 pieces of activity



Special Operations Bureau



Captain of Police—Intelligence Division

Criminal Intelligence Division

During 2002, the Intelligence Division accomplished several goals including the following:

- Administration of the Milwaukee Police Department's Operation Ceasefire Program. This program seeks to aggressively prosecute individuals who illegally possess firearms in our community. During 2002, there were 705 people charged with illegal gun possession by the District Attorney and U.S. Attorney. This compares to 657 people charged in 2001. This was a 7.31 % increase over 2001.
- Members of the Intelligence Division participated in the Ceasefire Task Force along with members of the Bureau of Alcohol, Tobacco and Firearms. They successfully dismantled a ring of five individuals who were selling machine guns in our community. A total of 11 machine guns were seized. Four of the five individuals plead guilty and are awaiting sentencing for their roles in this ongoing criminal enterprise. The fifth individual is awaiting trial.

- The Milwaukee Police Department received a recognition award at the National Youth Crime Gun Initiative Conference in Nashville, Tennesse as one of the top three cities in the country for gun tracing efforts. The accurate tracing of guns is important for the prosecution of those who illegally sell or possess firearms.
- The Intelligence Division played an active role in Project Safe Neighborhoods (PSN), a new national strategic approach to firearm violence. The PSN strategy in Milwaukee encompasses the application of resources from the Bureau of Alcohol, Tobacco and Firearms, the United States Attorney's Office, Milwaukee County District Attorney's Office, Department of Corrections, Probation and Parole, the Firearm Injury Center at the Medical College of Wisconsin and the Milwaukee Police Department. This is a proactive effort designed to stem gun violence in our community

Criminal Investigation Bureau



Leslie T. Barber Deputy Chief—Criminal Investigation Bureau



Simothy Burkee Captain of Police—Criminal Investigation Bureau Late Shift Commander



David OBruess Captain of Police—Criminal Investigation Bureau Late Shift Commander

The CRIMINAL INVESTIGATION BUREAU IS COMPRISED OF THE HOMICIDE DIVISION, CRIMES AGAINST PERSONS DIVISION, SENSITIVE CRIMES DIVISION, AND THE CRIMES AGAINST PROPERTY DIVISION. THESE SEPARATE BUT UNIFIED UNITS INVESTIGATE AND MANAGE THE CRIMINAL CASES IN THE CITY OF MILWAUKEE IN THEIR RESPECTIVE AREAS OF RESPONSIBILITY.

Homicide Division



Brian @Keefe Captain of Police—Homicide Division

- During 2002, there were 108 UCR reportable homicides.
- This total is a 15% decrease over the 127 homicides experienced in 2001.
- The average number of homicides for the years 1991-2002 was 132. The 108 homicides we experienced in 2002 is 18.2% below the 12year average.
- The Milwaukee Police Department continues to enjoy one of the highest clearance rates in the nation for homicides. The 2002 MPD UCR clearance rate of 78.7% compares to a

national UCR clearance rate of 54.5% (2001) for cities policing a population between 500,000-999,999.

- Our clearance rate is 24.2% above the national average for cities our size when compared to the 2001 clearance rate.
- The clearance of 14 homicides that occurred in previous years is exceptional. This number speaks well of the dedication and effort put forth by the detectives and lieutenants in working "cold" cases and bringing resolution to the victims' families.

Criminal Investigation Bureau



Darlene Jenkins Captain of Police Crimes Against Persons Division

Crimes Against Persons Division

The Crimes Against Persons Division is responsible for investigating all robberies and felony assaults that occur in the City of Milwaukee. The division consists of two units: the Robbery Squad and the Violent Crimes Squad.

ROBBERY SQUAD

During 2002, the Robbery Unit investigated robbery 3,193 offenses. Decreases in robbery offenses were realized in five of the seven police districts with the largest percentage of decrease (17.5%) in District One.

For the second straight year, robberies of financial institutions decreased. Seventeen robberies and attempt robberies of financial institutions occurred in 2002 as compared to 21 in 2001. This translates to a 19% decrease for the year and is down from 48 offenses in 2000. Detectives cleared 13 financial institution robberies for a clearance rate of 81%.

VIOLENT CRIMES SQUAD

The Violent Crimes Unit investigates felony assaults that occur in our community and assists other divisions at major crime scenes including homicides and suspicious deaths.

Shooting incidents dropped 3%, from 620 in 2001 to 603 in 2002. All assaults declined in 2002.

During 2002, members of the Robbery and Violent Crimes Units assisted with training Department members at the Safety Academy during in-service and recruit training. Instruction was provided on topics that included crime scene preservation, suspect interviews and interrogation. We intend to continue this cooperative effort with the training staff to enable all officers to better service the citizens of this city.



Linda Haynes Captain of Police Crimes Against Property Division

Crimes Against Property Division

The Crimes Against Property Division is charged with the responsibility of investigating all felony property-related crimes.

The Crimes Against Property Division investigates property-related crimes and offers assistance to other Department entities regarding miscellaneous investigations. Aggressive enforcement and prosecution of property crimes helps to deter more serious personal crimes and improves the quality of life. Though society understands the trauma associated with violent crime, many fail to recognize the negative impact and feeling of violation that property crime victims endure.

During 2002, the Department targeted

identity theft as an enforcement priority. The Financial Crimes Unit maximized their efficiency by working with other criminal justice system participants and the private sector to prevent financial and identity crimes. Reporting of financial and identity crimes was simplified.

Graffiti crimes often result in felony damage to property. These highly visible property crimes seriously impact local neighborhoods and their quality of life. During 2002, there was a considerable decrease in the number of reported graffiti crimes in Milwaukee. This is a result of the strict enforcement at the district level and the investigations conducted by the Crimes Against Property Division.

24

Special Operations Bureau



Gregory Habek Captain of Police High Intensity Drug Trafficking Area

Patrol Support Division

CHE MILWAUKEE POLICE DEPARTMENT PARTICIPATES IN SEVERAL CRIME FIGHTING INITIATIVES WITH OTHER LOCAL, COUNTY, STATE AND FEDERAL LAW ENFORCEMENT AGEN-CIES. THESE PARTNERSHIPS ARE DESIGNED TO CON-TRIBUTE TO AN OVERALL EFFORT TO REDUCE CRIME AND ENHANCE THE QUALITY OF LIFE IN MILWAUKEE.

HIDTA (High Intensity Drug Trafficking Area) This is a federal program that provides an intelligence center, investigative resources and funding to prosecutors, federal, state and local law enforcement officers in an effort to reduce drug trafficking, drug use and violent crime associated with drug activity. This program contributed to the incarceration of numerous drug traffickers in Milwaukee, seizure of 42 firearms and disruption of drug supplies within and to Milwaukee.

MMDEG (Milwaukee Metropolitan Drug Enforcement Group) This is a federally funded state administered program that unites local law enforcement within Milwaukee County in an effort to investigate drug offenses in the City of Milwaukee and the surrounding suburbs. This program uses education and prevention as a tool to educate our citizens about the dangers of drug use.

ATF (Bureau of Alcohol, Tobacco and Firearms) The Milwaukee Police Department has teamed with the ATF to form a task force to address the problem of illegally sold and possessed firearms within the community. Officers and their ATF partners investigate gun related crimes and the source of illegal guns in an effort to reduce the negative impact that illegally possessed guns have on the community.

JTTF (Joint Terrorism Task Force) The Milwaukee Police Department has joined with the local FBI office to assist in investigating domestic and international terrorist concerns in the Milwaukee area.

DEA (Drug Enforcement Administration) The Milwaukee Police Department participates on this task force to focus on large-scale drug traffickers, their interstate and international drug sources that operate within the City of Milwaukee. Multiple large-scale drug trafficking organizations have been successfully prosecuted as a result of this collaboration. Additionally, this task force concentrates on removing the assets of drug traffickers to reduce the incentive of drug trafficking.

Criminal Investigation Bureau



Caul Stuhmer Captain of Police Sensitive Crimes Division

Sensitive Crimes Division

The year 2002 brought changes to the Sensitive Crimes Division that were designed to effectively address the needs of crime victims and to make investigations of a sensitive nature less intrusive.

- The Sensitive Crimes Division worked jointly with the Child Protection Center, the Bureau of Milwaukee Child Welfare, Milwaukee Public Schools and other community based organizations to develop a joint protocol for investigations involving physically and sexually abused children. The protocol is designed to limit the number of times a young victim is subjected to interviews relating to the offense. One interview of a child/victim is conducted thereby reducing the stress and trauma experienced by the victim.
- The standard operating procedures relating to family violence and juvenile procedures were reviewed and rewritten. As a result, the Sensitive Crimes Division implemented a Family Violence Unit to address family related crime. When operational in 2003, the Unit will investigate most - and ultimately track all - incidents of domestic violence in our city. Enhanced evidence-based investigations should result in more domestic violence related cases being charged. The ultimate goal of the Domestic Violence Unit is to reduce domestic violence incidents and domestic violence related homicides in our community.
- During 2002, the scientific advances in the area of DNA made it easier to identify suspects based on physical evidence left at a crime scene. In

2002, Wisconsin Regional Crime Laboratory testing resulted in 44 "hits" which linked evidence in their DNA data system to a suspect.

The Sensitive Crimes Division investigated the following cases in 2002:

Sexual Assault:

- 1,528 sex related crimes
- 1,337 or 88% were cleared
- 1,307 felony sexual assault investigations
- 221 of which were misdemeanor sexual assault investigations
- 205 UCR reportable sexual assaults
- 168 or 82% were cleared

Crimes Against Children:

- 537 physical abuse/neglect of a child
- clearance rates for these crimes is regularly at 100%

Missing Persons:

- 4,618 reported missing persons
- 468 were deemed "critical"

TABS (Truancy Abatement and Burglary Suppression)

- 6,509 investigative stops
- 3,676 truants conveyed to TABS Center
- 1,350 total arrests
- 4 weapons confiscated

Technical Services Bureau



Mark A. Meyer Commander—Technical Services Bureau



Darryl Winston Captain—Technical Services Bureau

The Data Services Division is responsible for the effective and efficient management of the Department's data communications/information systems. Personnel assigned to the division manage all MPD computer productions systems and provide technical and management support to all Department members.

Data Services Division staff also provides technical computer interface support of MPD systems to the Federal Bureau of Investigation, the National Crime Information Center, State of Wisconsin Crime Information Bureau, the Department of Transportation and the Criminal Justice Information System. Technical Services Bureau is comprised of the Data Services Division, Central Records Division, Communication Division, and the Identification Division.

Data Services Division

During 2002, many accomplishments were realized. Some of these accomplishments include the following:

- Successful implementation of new Help Desk Track-It software.
- Development of Computer Operator II training path.
- Development of routine computer maintenance program for PC hardware and printers.
- Successful move of overtime card entry from mainframe system to online City-Time.
- Hiring of Early Shift Network Coordinator Senior.
- Established Computer Aided Dispatch (CAD) Data Services Manager eligibility List.
- Successful software upgrades to all computer classroom workstations at the Training Bureau.
- Successful set-up of second dispatch training classroom at Training Academy.
- Continued savings of budgeted repair dollars through in-house printer repair program for minor repairs.
- Successful training of all Computer Operator II employees as it relates to minor printer repair.
- Successful move of data and network equipment related to the Special Operations Bureau & Traffic Record Section moves.

- Successful Microsoft Project software installation and training for all identified department members.
- Implementation of MPD Intranet web site.
- Successful Electronic Equipment Room (EER) network equipment installation and trouble reporting process.
- Successful move of Allision Control Pro system from the Identification Division to Data Services.
- Successful participation in the Data Communication Center RMS vendor selection.
- Developed a systems recovery process/procedure.
- Installed a remote installation server for operations system deployment.
- · Centralized all Antivirus deployment
- Completed the wireless EOC configuration.
- Installation of the CDSF Dictaphone equipment for 911



Technical Services Bureau



CAnthony Hendricks Captain of Police—Central Records Division

Central Records Division

The Central Records Division is comprised of the Administrative Section, Open Records Section, Accident Records Section, Traffic Records Section, Court Administration Section, and the Accident Investigation Section.

ADMINISTRATIVE SECTION

During 2002, the Administration Section of the Central Records Division accomplished the following:

- Successfully re-located the Administrative Section to the Communications Operation Center in record time with minimal disruption of normal operations
- Personnel were cross-trained in all facets of the section to ensure all duties were performed regardless of staffing shortages.
- The Incident Reporting Unit received 38,233 reports from district police officers and entered them into the computer mainframe. There were 24,687 clearances and 11,722 final dispositions entered into the computer system.
- The Telephone Reporting Unit handled 19,644 calls for service.

- Central Records Division personnel received 4,714 emergency detention calls.
- 32 suicides and 1,000 attempt suicides were reviewed and entered into the database.
- 887 sudden deaths and 1 miscellaneous death were reviewed and entered into the database.
- 697 Injured Persons and 240 Sick Persons reports were reviewed and entered into the database.
- Personnel assigned to the CRD entered 5,055 missing person records, 4,808 cancelled missing person records and 214 previous year's records were cancelled.
- 1,385 fire investigation reports were reviewed and entered into the database. Six fatal fires were reviewed and entered into the database.

Technical Pervices Bureau

ACCIDENT INVESTIGATION SECTION

During 2002, the Accident Records Section separated from the Accident Investigation Unit and relocated to the Third District Communications Operation Center, which is now a centralized location for the public to request all police reports. Service was uninterrupted during this transition period. The following is a summary of the traffic accidents that were reported to the Milwaukee Police Department for the year 2002, as it compares with statistics from previous years.

	TRAFFIC ACCI	DENT SUMMA	RY	
	2002	2001	2000	1999
Persons Killed	35	33	38	30
Persons Injured	7,319	7,763	8,167	7,938
Fatal Accidents	34	30	37	30
Injury Accidents	4,793	5,014	5,405	5,170
Property Damage Accidents	13,586	14,935	15,700	13,619
Hit & Run Accidents	4,802	4,831	5,191	4,648
Total Accidents	18,379	19,949	21,142	18,819
Accident Report Requests	22,231	25,764	23,315	23,850

TRAFFIC RECORDS SECTION

The Traffic Records Section provides courteous and prompt service to the public regarding all traffic and court procedures, including parking, traffic, and municipal citations, towed vehicles, information on the registration of vehicles, operator's licenses and traffic laws.

During 2002, the Traffic Records Section successfully moved into the new Third District Communications Operation Center and continued to process traffic citations without disruption. The amount of citations increased in 2002 to 140,000 from 132,629 in 2001, an increase of approximately 7,500 citations.

COURT ADMINISTRATION SECTION (CAS)

The Court Administration Section is responsible for processing and presenting all in-custody misdemeanor cases at the District Attorney's Office. During 2002, the State Liaison Unit processed the below listed cases:

Cases	2002	2001
Summary	12,628	16,005
Order-in	4,452	4,122
Information & Belief*	3,357	2,832
Total Misdemeanors	20,437	22,955
Charged*	10,094	13,239
No Process	5,124	5,042
Pended	1,862	1,738

During 2002, the bailiffs experienced a 15% increase of cases as compared to 2001. The following cases were adjudicated in Municipal Court:

Court	2002	2001
Branch 1	54,152	48,210
Branch 2	52,429	48,620
Branch 3	56,726	43,703
Branch 4	4,765	5,459
Totals	168,072	145,992
Additionally, 826 O processed and 38,9		

The Court Administration Section experienced a decrease in court overtime hours from the previous year:

Year	Court O.T. Hours	Increase Decrease
2002	67,787	-4,479
2001	72,266	-2,073
2000	74,340	+5,107
1999	69,233	-13,204

28

Technical Services (Bureau



James Galexewski Captain of Police—Communications Division

In working to accomplish this mission, the Communications Division provides the following services:

- Answering and processing both emergency and administrative telephone calls made to our Department
- Dispatching Department personnel to assignments and controlling resources
- Notifying appropriate members of significant information as it develops
- Interacting as a liaison with other agencies
- Monitoring internal emergency alarms, as well as monitoring the appropriate use of public emergency alarms in our city
- Providing recordings of telephone and radio transmissions needed as evidence or to further investigations
- Installing and servicing Department radio, telephone, fax and paging equipment, as well as installing and servicing radios and radio infrastructure for all City of Milwaukee Departments
- Collecting, processing, and delivering interdepartmental mail, as well as U.S. mail sent out from and received by our Department

Communications Division

The Communications Division is often times referred to as the lifeline to the community. The members assigned to the Communications Division work with diligence to ensure that Department resources are effectively and efficiently managed to ensure that those who call for assistance are given the best service possible.

Assignments are dispatched on a priority basis, with priority one being the most urgent and priority four being the least urgent. In 2002, the Communications Division dispatched the following numbers of assignments:

Priority 1 Assn. Dispatched93,211Priority 2 Assn. Dispatched193,801Priority 3 Assn. Dispatched167,691Priority 4 Assn. Dispatched81,406Total Assignments. Dispatched536,109

In 2002, the Communications Division also counted the following among its accomplishments:

- Continuing the process of "civilianization" by training 22 new civilian dispatchers, which will enable more police officers to be assigned to field duties
- Producing 1,479 tape recordings of telephone or radio transmissions to be used as evidence or to assist in investigations
- Issuing 874 citations for false alarms, 13 citations for illegal panic alarms, and 12 citations to unlicensed alarm companies
- A large remodeling project at the Radio Shop was begun, which includes the addition of a new communications training facility, administrative office space and

expanded maintenance capacity.

- The selection and the installation of a new department wide AVAYA telephone system
- After much research, the selection of the TIBURON company as the vendor for a new Computer Aided Dispatch / Records Management System (CADS/RMS); the new system will allow the Communications Division to make use of state-ofthe-art technology
- Development and publishing for bid a Request for Proposals to replace our aging radio infrastructure; the new system will facilitate voice and radio communications as well as interoperability with other emergency response agencies.

OPEN RECORDS SECTION

The Open Records Section is responsible for the compilation, review, and dissemination of Milwaukee Police Department records as mandated by Wisconsin State Statute pursuant to the Open Records Law.

• The Open Records Section processed 41,953 requests resulting in the release of 177,723 records.

29

Technical Pervices (Bureau



Captain of Police—Identification Division

Identification Division

HE IDENTIFICATION DIVISION SERVES AS THE CRIME SCENE INVESTIGATION UNIT FOR THE DEPARTMENT. MEMBERS ASSIGNED TO THE IDENTIFICATION DIVISION DOCUMENT AND PRESERVE EVIDENCE FROM CRIME SCENES THROUGH PHOTOGRAPHY. IN ADDITION TO DOCUMENTING THE SCENE THROUGH PHOTOGRAPHY, VARIOUS FORMS OF PHYSICAL EVIDENCE ARE COLLECT-ED INCLUDING FINGERPRINTS, BLOOD, FOOTPRINTS AND HANDWRITING EVIDENCE. MEMBERS ATTEMPT TO LINK SUSPECTS TO THEIR CRIMES BY IDENTIFYING THE PHYSICAL EVIDENCE FOUND AT THESE SCENES. THE IDENTIFICATION DIVISION MAINTAINS A COMPUTERIZED AUTOMATED FINGERPRINT IDENTIFICATION SYSTEM (AFIS), HANDWRITING ANALYSIS ARCHIVE, MUG SHOT GALLERY OF ARRESTED INDIVIDUALS AND OPERATES A COMPLETE PHOTO LAB.

During 2002, Identification Technicians responded to 14,999 crime scenes. They processed evidence in 5,586 of these cases, attempting to obtain latent impressions. The Forensic Identification Section was successful in positively identifying 1,128 of the recovered latent prints. These identifications provided leads to the Criminal Investigation Bureau that resulted in arrests and subsequent convictions for many of the offenses.

The Document Section examined 1,368 documents for handwriting and fingerprint evidence. The Prisoner Processing Section identified 971 arrested persons as using someone else's name in addition to processing 40,679 prisoners arrested by the Milwaukee Police Department. The division continued to expand the use of digital imaging throughout the Department. In all, the Photo Lab processed and retained 157,756 images. The Identification Division has access to the FBI IAFIS computer system, allowing the Department to search latent impressions in the FBI database in addition to the local and states systems.



Deputy Inspector—Administration Bureau

The Administration Bureau reviews proposals to enact or change current Wisconsin State laws or City of Milwaukee Ordinances and considers their impact on our citizens, the criminal justice system, and the Department. Representatives of the Administration The Administration Bureau provides support services for the Milwaukee Police Department. The Administration Bureau includes the Personnel Division, Property Control Section, Printing and Stores Section, Building and Fleet Maintenance Services Section, License Investigation Unit, Medical Section, Payroll Section, and the Background Investigation Unit. These areas provide a coordinated effort aimed at the efficient and effective operation of the Department.

Bureau appear and provide testimony before a variety of city and state legislative committees. New laws or changes in the law are distributed throughout the Department.

During 2002, the Administration Bureau continued to examine costs associated with Department operations and in a number of areas was able to reduce expenditures. This effort shall continue to ensure that efficiency, economy, and effectiveness are achieved.



Dalarie Watson Personnel Administrator—Personnel Division

Personnel Division

The Personnel Division is comprised of the Background Investigation Unit, Payroll Section, Medical Section, and the Recruiting Section.

This Division guarantees that the Department is in compliance with all labor contracts. Members of the Personnel Division attend all contract negotiations and represent the Department at meetings involving labor unions, arbitration and litigation as well as unemployment compensation hearings.

Members of the Personnel Division process promotions, demotions, appointments, separations, terminations, leaves of absence, suspensions and off-duty employment requests as well as publishing Department personnel orders involving personnel transactions. In addition to the staffing and recruitment of all civilian employees, the Personnel Division is a resource for commanding officers when developing, organizing and preparing vacancy notices when staffing needs arise.



Joanne Bielinski Payroll Supervisor—Payroll Section

Payroll Section

The Payroll Section is responsible for processing and transmitting data, which is used to issue Department members' bi-weekly payroll checks. To ensure that the data is processed accurately and in a timely manner, the Payroll Section upgraded the People Soft Human Resources System from version 7.1 to 8.3. A new electronic Daily Duty Assignment Report (PD-2) was created and overtime data was transferred to the City's on-line time payroll system. Members assigned to the Payroll Section will continue their quest to provide up to date and friendly service to all Police Department personnel.



Lieutenant of Police—Property Control Section

Property Control Section

The Property Control Section is responsible for the proper storage and accounting of all property and evidence coming into the possession of the Milwaukee Police Department. During 2002, the Property Control Section accomplished the following:

- An audit was conducted of all items in storage. An excess of 40,000 pieces of property were destroyed, sent to the City for auction or redirected for Department use.
- Over one million dollars in US currency was deposited with the City Treasurer's Office.

- Disseminated informational memos which helped to reduce errors on inventory reports.
- A re-organization of evidence made it less difficult and time consuming to locate old system items. This reorganization helped to increase the amount of space available for storage of additional property.

Recruiting Section

Members assigned to the Recruiting Section are actively involved in the recruitment of potential candidates for employment with the Milwaukee Police Department. The officers work cooperatively with the Fire and Police Commission to facilitate the application and testing process.

During 2002, the Recruiting Section visited local high schools, colleges and

attended job fairs in an effort to disseminate information about career opportunities with the Milwaukee Police Department.



Mercedes Cowan Administrative Lieutenant—Medical Section

Medical Section

The Medical Section is responsible for the management of the Department's most valuable resource, it's people. Members assigned to the Medical Section work in concert with other Department Divisions and Bureaus to monitor the status of personnel who are on sick leave, injury leave, FMLA leave, limited duty status and all persons requiring employment related examinations. Members assigned to the Medical Section are also responsible for OSHA statistics, emergency detentions and protective custody transportation & care.

The Medical Section works closely with the Office of Employee Benefits, the Employee Assistance Program, the Police Officer Support Team and mental health providers to ensure that resources are available for Department members.

Printing and Stores Section



Printing & Stores Supervisor—Printing & Stores Section

The Printing & Stores Section is responsible for the printing of all department materials and maintaining an "in-house" stores facility for the distribution of office and medical supplies. The Printing Section provides four-color printing capabilities and produces many community relations pamphlets and crime prevention bulletins. A graphic designer assigned to this section develops and implements creative designs for our printed media.

During 2002, the Audiovisual Section was incorporated into the Printing &

Stores Section. This section is responsible for the production and filming of training videos and department roll call tapes. Also, new in 2002 was the creation of "Milwaukee's 10 Most Wanted", a production that is produced in-house and features the department's 10 most wanted criminals. This production is filmed each month and aired on the City Channel (25) on a daily basis. Other productions furnished by our studio to the City Channel are "Not on our Streets" and the summer, fall, winter and spring editions of various crime prevention informational materials.

The Background Investigation Unit is responsible for investigating the background history of individuals that apply for employment with the Milwaukee Police Department. During 2002, a total of 459 background investigations were completed during 2002. The following is a breakdown of all investigations conducted.

Background Investigation Unit

Police Officers - 273

129 Recommended, 102 Not Recommended, 30 Disqualified, 9 Withdrew, 3 Rehires Police Aides -38

21 Recommended, 4 Not Recommended, 9 Disqualified, 4 Withdrew

Dispatchers - 47

18 Recommended, 22 Not Recommended, 3 Disqualified, 4 Withdrew

Telecommunicators - 38

5 Recommended, 22 Not Recommended, 10 Disqualified, 1 Withdrew

Office Assistants - 32

17 Recommended, 9 Not Recommended, 1 Disqualified, 5 Withdrew

Custodians - 31

10 Recommended, 13 Not Recommended, 3 Disqualified, 5 Withdrew

A total of 84 background checks were completed for other jurisdictions.



Gordy Gragg Maintenance Supervisor Maintenance Services Section

Maintenance Services Section

The Maintenance Services Section provides support for the Milwaukee Police Department buildings and fleet operations. The current fleet consists of 662 motor vehicles including automobiles, trucks, motorcycles, boats, trailers and buses.

During 2002, the Maintenance Services Section worked with diligence to reduce vehicle maintenance cost. A savings of \$351,000 was realized. Members assigned to the Maintenance Services Section successfully collected \$104,897.28 in court ordered restitution, payable to the City as reimbursement for the cost of damages to Department vehicles

License Investigation Unit

The License Investigation Unit is the central repository for all records and reports pertaining to persons and premises licensed by the City of Milwaukee. Personnel assigned to the unit conduct on-site inspections at large public events to ensure compliance with licensing requirements.

Training Bureau



Ramon Galaviz Deputy Inspector—Training Bureau



Susan Edman Captain of Police—Training Bureau

Academy recruit and in-service police training are mandated and guided by the State of Wisconsin, Law Enforcement Training and Standards Board. The Board has statutory authority adopted from Wis. S.S.165.85. The board assists law enforcement by establishing minimum standards for recruitment and recruit training, and by encouraging and supporting other programs designed to improve law enforcement. The board oversees, guides, and assists with State mandated police recruit training. It is specifically responsible for the unified tactical subjects: Defense and Arrest Tactics, Emergency Vehicle Operation, Firearms, Vehicle Contacts and Professional Communications.

The mission of the Training Academy is to provide all Department members with the knowledge, skills and ability to meet present and future job performance challenges.

MEMBERS ASSIGNED TO THE TRAINING ACADEMY STRIVE TO USE ADULT LEARNING PRINCIPLES, MULTIPLE LEARNING METHODS AND STRATEGIES, MULTI-MEDIA PRESENTATIONS AND THE 20/40 RULE: 20 MINUTES LECTURE AND 40 MINUTES OF INTERACTIVE EXERCISES.

The following is a synopsis of the 2002 Training Bureau Team accomplishments:

- Developed and implemented guidelines for reserving rooms and audiovisual equipment in the Academy.
- Identified computer, software, and equipment needs which hamper job performance excellence.
- Conducted quarterly budget meetings with Training Bureau staff and MPD Budget Office to provide accountability for the budget.
- Conducted meetings with Badger Uniforms to improve ordering, purchasing, delivering, tracking and accounting process for uniform garment ordering procedures.
- Updated the Field Training Officers' Program, Rules and Procedures 3/270.00.
- Updated the instructor list for certified unified tactical subjects (DAAT, EVO, Firearms, Vehicle Contacts and Professional Communications).
- Provided certification and recertification training for police instructors in unified tactical subjects and instructor development.
- · Improved the organizing and tracking

of training materials (lesson plans, instructor resumes, class roster and attendance, and student evaluations) for training provided for recruits, in-service, specialized and regional training center classes.

- Improved the acquisition of all training material and resumes for outside instructors and adjunct instructors.
- Acquired monies from the State LESB specialized training fund to pay for first time training initiatives, at no cost to MPD, such as: (1) ExecuTrain Computer Classes Franklin Covey's Seven Habits of Highly Effective People, and Five University of Wisconsin-Milwaukee Supervisory/ Management Workshops given by PhD level professors.
- Assisted the Office of the Chief with the annual Citizen and Police Officer Award Ceremony.
- Processed numerous Training/ Travel Requests for department members. Additionally, processed 85 training and travel requests using State LESB funds from January 1 through December 31, 2002 for a total of \$28,830 dollars. These costs are comprised of registration and

35

Training Bureau

lodging expenditures.

• Processed 50 registration requests for Training & Development, Department of Employee Relations classes held at City Hall.

2002 RECRUIT SECTION - ACCOMPLISHMENTS:

- Class 3-2001, which commenced November 26, 2001, graduated April 24, 2002. Fifty-four officers graduated. Alderman Willie Hines (17th Aldermanic District) served as the class sponsor.
- Class 1-2002 commenced April 1, 2002 and graduated September 4, 2002. Fifty-eight officers graduated. Common Council President Marvin Pratt served as the class sponsor.
- Class 2-2002 commenced September 16, 2002 and graduated February 21, 2003. Sixty-five officers graduated. City Attorney Grant Langley served as the class sponsor.
- Class 3-2002 was sworn-in on December 9, 2002 and graduated May 17, 2003. Twenty officers graduated. Special Agent-in-Charge of the Milwaukee FBI Office David Mitchell served as the class sponsor.

The Recruit Section is participating in a pilot project for the Law Enforcement Training and Standards Board. The State LESB will be increasing the number of hours required for all State recruit training programs from 440 hours to 520 hours. Although our recruit training is currently at 872 hours, our participation necessitated increasing our training hours in specific areas of instruction to coincide with the LESB's 520 program requirements.

2002 REGIONAL TRAINING CENTER SECTION - ACCOMPLISHMENTS:

The following courses were hosted through the Department's Regional Training Center. A total of \$11,652 was deposited into the Regional Training Center Account in 2002, with a total balance of \$15,010 as a result of the training opportunities offered.

- Firearms Instructor Certification, given January 14 18, 2002.
- Basic Tactical Room Clearing, given April 30 May 2, 2002.
- Instructor Development Training, given May 22-24, 2002.
- Radar Instructor Course, given July 29 - August 2, 2002.
- Unified Tactics Instructor Update Training, given August 13 & 14, 2002.
- Firearms Instructor Course, given August 26-30, 2002.
- Unified Tactics Instructor Update Training, given September 24 & 25, 2002.
- Introduction to the Ballistic Shield, given October 8-10, 2002.

TOTAL	181	7	124	548	3369	449	4420	73	2267	166	218	407	1237	926	325	1954	3542	1225	12386	174	2367	34	17931	2313	55643
DEC	19	0	11	51	230	27	422	5	157	8	21	36	83	63	15	146	258	35	813	2	119	4	1298	136	3949
NON	15	-	8	49	223	27	371	4	149	16	17	35	94	73	28	214	312	56	863	19	104	1	1438	158	4275
ост	20	-	13	53	243	38	433	4	231	14	13	28	139	93	17	155	300	185	1079	30	100	4	1751	212	5156
SEP	20	0	12	49	331	40	363	S	241	17	17	37	119	105	26	68	255	102	1154	19	103	5	1802	218	5108
AUG	11	2	10	45	287	45	385	9	208	13	11	36	107	88	34	86	263	63	1138	26	106	5	1674	223	4872
JULY	12	0	9	39	306	54	393	ω	224	14	22	47	107	73	36	53	353	102	1307	37	149	2	1921	182	5447
JUNE	18	0	15	31	328	30	358	1	175	10	17	34	95	68	37	78	305	46	1210	12	78	2	1537	199	4694
МАУ	11	0	19	68	306	43	367	9	188	13	14	33	06	92	23	83	276	<i>LL</i>	1014	10	32	ł	1505	235	4521
APR	14	-	7	58	287	34	351	2	207	13	53	16	116	76	27	61	293	177	1119	12	137	3	1552	186	4782
MAR	18	0	10	37	280	39	287	10	164	15	25	32	91	99	31	62	385	188	905	-	118	4	1399	147	4314
EB	10	-	7	32	222	29	300	4	165	21	17	33	06	70	28	424	289	76	888	5	122	1	1067	186	4087
JAN	13	-	9	<u> </u>	316	43	390	8	158	12	21	40	106	75	23	524	263	118	896	1	139	2	987	231	4438
OFFENSE	MURDER	MANSLAUGHTER	FORCIBLE RAPE	ROBBERY	AGG. BATTERY	BURGLARY	THEFT(NO AUTO)	AUTO THEFT	BATTERY	FORGERY	EMBEZZLE & FRAUD	STOLEN PROPERTY	WEAPONS	PROSTITUTION	OTHER SEX OFFENSE	OFF AG FAM. CHILD	NARC. DRUG LAW	LIQUOR LAWS	DIS. CONDUCT	GAMBLING LAWS	DRIVING W/INTOX	ARSON	MISCELLANEOUS	CRIM. DAM. PROP	TOTAL ARRESTS

YEARLY ARREST INFORMATION ADULT 2002

Crime Ptatistics

OFFENSE	JAN	FEB	MAR	APR	МАҮ	JUNE	JULY	AUG	SEP	ОСТ	NOV	DEC	TOTAL
MURDER	4	4	2	3	9	4	3	12	12	20	13	21	100
MANSLAUGHTER	0	0	0	0	0	0	0	0	0	0	0	0	0
FORCIBLE RAPE	3	2	8	9	1	3	0	9	L	5	6	4	51
ROBBERY	28	26	25	27	29	39	24	25	20	18	24	36	321
AGG. BATTERY	31	30	40	30	51	29	31	34	39	38	29	39	421
BURGLARY	32	15	20	24	21	35	31	30	32	23	11	11	285
THEFT(NO AUTO)	162	136	128	116	161	156	166	147	152	185	153	184	1846
AUTO THEFT	3	3	2	1	10	6	9	-	Ļ	0	4	2	39
BATTERY	73	104	81	96	152	81	60	70	74	156	110	116	1173
FORGERY	Ļ	0	2	1	0	0	1	-	0	0	1	Ļ	8
EMBEZZLE AND FRAUD	3	ł	١	3	3	3	ł	2	0	3	1	0	21
STOLEN PROPERTY	29	29	32	19	29	25	35	41	16	39	38	20	352
WEAPONS	30	24	45	34	47	22	34	19	35	46	50	58	444
PROSTITUTION	1	1	2	0	1	3	2	0	0	2	2	1	15
OTHER SEX OFFENSE	33	29	36	43	27	22	23	16	25	35	32	25	346
OFF AG FAM. CHILD	67	42	6	6	3	11	4	4	7	7	11	5	176
NARC. DRUG LAW	56	75	74	66	61	68	63	46	53	51	79	50	742
LIQUOR LAWS	12	16	27	22	11	22	29	20	13	26	22	17	237
DIS. CONDUCT	367	443	531	470	542	333	270	262	384	659	563	620	5444
GAMBLING LAWS	2	0	0	0	0	1	27	5	9	27	10	2	83
DRIVING W/INTOX	0	0	0	2	3	0	3	2	4	0	2	0	16
CURFEW ORDINANCE	154	135	127	159	178	199	202	297	229	346	287	259	2572
RUNAWAY ORDINANCE	0	0	0	0	0	0	2	0	0	0	0	0	2
CRIM. DAM. PROP.	36	30	38	60	64	56	39	68	40	56	39	58	584
ARSON	0	2	1	1	1	3	2	2	1	2	1	3	19
MISCELLANEOUS	186	307	315	280	440	301	372	269	353	576	287	259	4501
TOTAL ARRESTS	1313	1454	1543	1472	1841	1422	1430	1379	1506	2320	2064	2054	19798

38

YEARLY ARREST INFORMATION JUVENILE 2002

Crime Statistics

Crime Statistics

MONTH	TOTAL	Homicide	RAPE	ROBBERY	AGG BATTERY	BURGLARY	THEFT	AUTO THEFT	BATTERY	THEFT FROM AUTO	SEX	CRIMINAL Damage	VICE	OTHER
JANUARY	6272	5	25	246	150	581	636	561	550	1440	89	758	344	877
FEBRUARY	6500	10	17	253	150	620	651	549	615	1482	78	729	391	955
MARCH	5883	8	22	194	142	437	567	485	616	1319	109	668	391	925
APRIL	6065	11	27	185	159	370	599	485	625	1462	116	797	333	896
MAY	6812	13	33	273	178	630	744	570	690	1369	100	974	319	919
JUNE	6879	6	28	231	210	665	797	579	681	1408	78	863	302	1031
JULY	7498	12	35	284	220	846	867	702	729	1404	89	881	341	1088
AUGUST	7292	8	26	259	214	632	849	667	667	1526	102	924	313	1105
SEPTEMBER	7309	12	30	323	255	663	762	638	711	1584	82	927	306	1016
OCTOBER	7374	11	29	345	168	533	715	661	628	1816	94	1019	336	1019
NOVEMBER	6877	11	30	297	154	455	669	689	595	1632	77	823	33	1112
DECEMBER	6241	14	30	296	142	496	617	631	522	1515	60	659	248	1011
TOTAL	81002	121	332	3186	2142	6928	8473	7217	7629	17957	1074	10022	3957	11964

MONTHLY RETURN OF ARSON ORFFENSES KNOWN TO LAW ENFORCEMENT

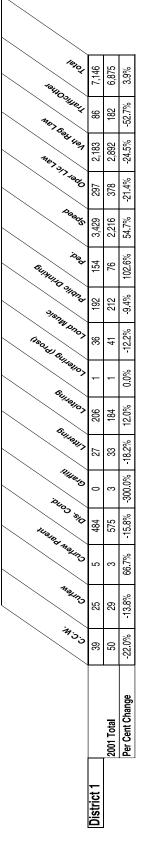
PROPERTY CLASSIFICATION	OFFENSES REPORTED (INCLUDE UNFOUNDED AND ATTEMPTS)	UNFOUNDED FALSE OR BASELESS COMPLAINTS	NUMBER OF ACTUAL OFFENSES	TOTAL OFFENSES CLEARED BY ARREST	NUMBER OR CLEARANCES INVOLVING PERSONS UNDER 18 YEAR OF AGE	OFFENSES WHERE STRUCTURES UNINHABITED, ABANDONED OR NOT NORMALLY IN USE	ESTIMATED VALUE OF PROPERTY DAMAGE
A. SINGLE OCCUPANY RESIDENTIAL (houses, townhouses, duplex)	223	1	222	33	8	0	442,171,174
B. OTHER RESIDENTIAL (apartments, tenements, flats, hotels, motels, boarding houses)	45	0	45	11	3	0	\$1,100,225
C. STORAGES (barns, garages, warehouses)	108	0	108	7	5	0	\$1,054,060
D. INDUSTRIAL/MANUFACTURING	3	0	3	1	0	0	\$45,178
E, OTHER COMMERICAL: (STORES, RESTURANTS, OFFICES, ETC.)	31	0	31	5	1	0	\$198,072
F. COMMUNITY/PUBLIC (CHURCHS, JAILS, SCHOOLS, COLLEGES,HOSPITALS)	23	0	23	12	8	0	\$15,155
G. ALL OTHER STRUCTURES: (OUT BUILDINGS, MONUMENTS, BUILDINGS UNDER CONSTRUCTION0	6	0	6	0	0	0	\$53, 500
TOTAL STRUCTURES	439	1	438	69	25	0	\$4,597,364
H. MOTOR VEHICLES: (AUTOMOBILES, TRUCKS, BUSES, MOTORCYCLES, ETC.)	390	0	390	24	5	0	\$1,813,930
I. OTHER MOBLIE PROPERTY: (TRAILERS, RECREATION VEHICLES, AIRPLANES, BOATS, ETC.)	0	0	0	0	0	0	\$0
TOTAL MOBILE	390	0	390	24	5	0	\$1,813,930
J. TOTAL OTHERS (CROPS, TIMBER, FENCES, SIGNS, ETC.)	6	0	6	3	0	0	\$3,225

CLASSIFICATION BY OFFENSE		OFFENSES REPORTED	UNDOUNDED BASELESS COMPLAINTS	NUMBER OF ACTUAL OFFENSES	TOTAL OFFENSES CLEARED	NUMBER OF CLEARANCES INVOLVING PERSONS UNDER 18
CRIMINAL HOMICIDE	10	121	13	108	85	7
A. Murder and Non-negligent Homicide	11	121	13	108	85	7
B. Manslaughter by Negligence	12	0	0	0	0	0
FORCIBLE RAPE	20	332	9	326	172	39
A. Rape by force	21	308	9	302	158	37
B. Attempts to commit forcible rape	22	24	0	24	14	2
ROBBERY	30	3201	4	3197	472	137
A. Firearms	31	2102	e	2099	290	82
B. Knife or Cutting Instrument	32	167	0	167	28	5
C. Other Dangerous Weapon	33	128	0	128	25	8
D. Strong-Arm (hand, fists, feet, etc)	34	804	Ļ	803	129	44
ASSAULT	40	10071	67	10004	7001	546
A. Firearms	41	815	0	815	175	38
B. Knife or Cutting Instrument	42	402	0	402	228	16
C. Other Dangerous Weapon	43	363	0	363	171	19
D. Strong-Arm (hands, fists, feet, ect.)	44	570	8	567	317	45
E. Other Assaults-Simple Not Aggravated – *Not reported	45	*7921	64	7857	6110	428
BURGLARY	50	6929	2	6922	520	133
A. Forcible Entry	51	5009	۱.	5008	360	84
B. Unlawful Entry - No Force	52	1798	9	1792	143	43
C. Attempted Forcible Entry	53	122	0	122	17	9
LARCENY - THEFT (except motor vehicle theft)	60	26438	14	26424	1638	267
MOTOR VEHICLE THEFT	70	7226	39	7187	427	148
A. Autos	71	6851	36	6815	414	148
B. Trucks and Buses	72	345	3	342	0	12
C. Other Vehicles	73	30	0	30	0	1
TOTAL	77	54318	150	54168	1277	10315

UNIFORM CRIME REPORT



Yearly Quality of Life Comparison 2001 -2002



trict 2	2002 Total	168	488	48	1,724	19	50	903	18	205	200	71	2,997	1,090	1,924	521	10,926
	2001 Total	127	493	51	1,506	25	62	571	-	179	621	37	2,562	1,441	2,469	1,054	11,199
	Per Cent Change	32.3%	-1.0%	-5.9%	14.5%	-24.0%	-19.4%	58.1%	1700.0%	14.5%	12.7%	91.9%	17.0%	-24.4%	-22.1%	-50.6%	-2.4%

District 3	2002 Total	185	403	62	2,199	з	68	1,882	38	275	490	67	3,674	630	3,023	719	13,757
	2001 Total	195	228	26	1,914	8	38	991	16	380	584	42	3,941	489	1,548	339	10,739
	Per Cent Change	-5.1%	%8'92	203.8%	14.9%	-62.5%	78.9%	89.9%	137.5%	-27.6%	-16.1%	59.5%	-6.8%	28.8%	95.3%	112.1%	28.1%

41

District 4	2002 Total	146	387	35	1,795	6	30	329	2	191	109	34	4,199	577	4,281	1,079	13,203
	2001 Total	127	472	49	1,859	з	47	306	٢	271	101	32	3,379	518	3,227	752	11,144
	Per Cent Change	15.0%	-18.0%	-28.6%	3.4%	200.0%	-36.2%	7.5%	100.0%	-29.5%	7.9%	6.3%	24.3%	11.4%	32.7%	43.5%	18.5%

District 5	2002 Total	139	230	21	1,449	17	28	778	10	316	616	40	3,271	380	2,000	388	9,683
	2001 Total	179	264	17	1,879	11	43	953	з	343	691	35	3,835	362	1,568	272	10,455
	Per Cent Change	-22.3%	-12.9%	23.5%	-22.9%	54.5%	-34.9%	-18.4%	233.3%	2 9%	-10.9%	14.3%	-14.7%	5.0%	27.6%	42.6%	-7.4%

NOTES: * Per Cent Change category is computed comparing the current year to the previous year.

* Compiled statistics are based upon Municipal Citation issuance and State Statute (including Traffic) arrests for the aforementioned categories.

* These statistical reports are tabulated utilizing a different statistical methodology than that for Uniform Crime Reporting.

Yearly Quality of Life Comparison 2001 - 2002

		ⁱⁿ io.o	Angen A	\setminus	Critery Palart	Creekili Oloo	Bulgauit	Bullation	*411-9107 6:	Security on of Security on of Security of Hilleston	y siture Sier	SHIJSBUSD	Paads Le	Me ToIT tedo	MeT Get yes	tellicolitet	1019 1019	
District 6	2002 Total	139	246	47	1,597	30	35	488	11	143	386	25	3,515	1,255	2,435	435	10,787	
	2001 Total	158	201	26	1,427	19	37	656	28	128	223	23	2,428	826	1,415	394	7,989	
	Per Cent Change	-12.0%	22.4%	80.8%	11.9%	57.9%	5.4%	-25.6%	-60.7%	11.7%	73.1%	8.7%	44.8%	51.9%	72.1%	10.4%	35.0%	
District 7	2002 Total	212	404	58	2,170	6	56	714	9	275	179	42	2,973	535	2,493	580	10,706	
	2001 ToTotal	267	271	41	2,104	9	80	785	9	269	248	78	4,998	482	2,350	781	12,769	
	Per Cent Change	-20.6%	49.1%	41.5%	3.1%	50.0%	-30.0%	-9.0%	-33.3%	2.2%	-27.8%	-46.2%	-40.5%	11.0%	6.1%	-25.7%	-16.2%	
CIB	2002 Total	32	27	4	102	1	-	58	+	12	22	2	40	28	78	16	424	
	2001 Total	16	12	8	68	0	0	23	0	8	38	0	22	11	25	5	236	
	Per Cent Change	100.0%	125.0%	-50.0%	50.0%	100.0%	100.0%	152.2%	100.0%	50.0%	-42.1%	200.0%	81.8%	154.5%	212.0%	220.0%	79.7%	
Spec. Op.	2002 Total	114	338	88	494	4	44	555	63	620	215	157	8,693	1,739	7,227	6,429	26,780	
	2001 Total	102	169	10	579	8	33	553	17	981	286	382	5,723	1,582	7,470	6,579	24,474	
	Per Cent Change	11.8%	100.0%	780.0%	-14.7%	-50.0%	33.3%	0.4%	270.6%	-36.8%	-24.8%	-58.9%	51.9%	9.9%	3.3%	-2.3%	9.4%	
Other	2002 Total	21	58	11	223	2	17	06	-	56	67	14	284	122	401	116	1,513	
	2001 Total	50	20	4	458	5	20	185	2	140	145	20	525	182	598	304	2,708	
	Per Cent Change	-58.0%	17.1%	175.0%	-51.3%	%0.09-	-15.0%	-51.4%	-50.0%	-60.0%	-33.1%	-30.0%	-45.9%	-33.0%	-32.9%	-61.8%	44.1%	

42

Crime Statistics

104,921

26,045 10,369

6,653

33,075

909

3,006

2,129

151

6,003

2

92

12,237

396

2,606

1,195

2002 Totals

98,588

10,662

23,562

6,271

29,629

725

3,149

2,740

82

5,207

393

88

12,369

235

2,209

1,271

2001 Totals

* Compiled statistics are based upon Municipal Citation issuance and State Statute (including Traffic) arrests for the aforementioned categories.

* Per Cent Change category is computed comparing the current year to the previous year

NOTES:

* These statistical reports are tabulated utilizing a different statistical methodology than that for Uniform Crime Reporting.



PROPERTY	STOLEN BY CLASSIFICATION			
SUPPLEME	NT TO RETURN A		JANUARY THRO	UGH DECEMBER 2001
	CLASSIFICATION		NUMBER OF ACTUAL OFFENSES (COLUMN 4	MONETARY VALUE OF PROPERTY
			RETURN A)	STOLEN
	R AND NON-NEGLIGENT MANSLAUGHTER	12	127	\$0
	LE RAPE	20	293	\$4,035
B. ROBBER	Υ			
(a)	HIGHWAY (street, alley, etc)	31	2003	\$1,948,807
(b)	COMMERCIAL HOUSES (except c, d, and f)	32	298	\$212,576
(c)	GAS OR SERVICE STATIONS	33	52	\$13,200
(d)	CONVENIENCE STORES	34	49	\$6,436
(e)	RESIDENCE (anywhere or premises)	35	193	\$200,090
(f)	BANK	36	23	\$164,700
(g)	MISCELLANEOUS	37	295	\$812,093
	TOTAL ROBBERY		2913	\$3,357,902
. BURGLA	RY - BREAKING OR ENTERING			
(a)	RESIDENCE (dwelling)			
1	(1) NIGHT (6:00 PM - 6:00 AM)	51	1,970	\$2,296,292
1	(2) DAY (6:00 AM - 6:00 PM)	52	2,643	\$3,208,995
	(3) UNKNOWN	53	636	\$818,643
(b)	NON-RESIDENCE (store, office, etc)			
	(1) NIGHT (6:00 PM - 6:00 AM)	54	740	\$973,421
	(2) DAY (6:00 AM - 6:00 PM)	55	457	\$648,127
	(3) UNKNOWN	56	234	\$469,385
	TOTAL BURGLARY	50	6680	\$8,414,863
6. LARCEN	Y - THEFT (Except Motor Vehicle Theft)			+ -) · · ·)
			25,709	\$10,176,334
	TOTAL LARCENY (Same as item 6x)	60	25,709	\$10,176,334
7. MOTOR	VEHICLE THEFT (Included Alleged Joy Ride)	70	7,892	\$33,637,772
	GRAND TOTAL - ALL ITEMS	77	43,614	\$55,590,906
DDITIONAL ANA	LYSIS OF LARCENY AND MOTOR VEHICLE THEFT			
	OF LARCENIES UNDER ITEM 6		о	۵
()	POCKET-PICKING	81	24	9 \$4,070
		82	1,311	\$186,439
		83	4,812	
. ,		84	4,812	\$3,256,112
()	MOTOR VEHICLE PARTS AND ACCESSORIES	85		\$1,572,213
()		86	536	\$155,027
(0)	FROM BUILDING (except c and h)	87	665	\$552,132
	FROM ANY COIN OPERATED MACHINES (parking meters etc)	88	40	\$11,641
(i) .	ALL OTHERS	89	7129	\$4,438,700
	TOTAL LARCENY (Same as item 6X)	80	25,709	\$10,176,334



MONTHLY RETURN OF OFFENSES KNOWN TO THE POLICE PROPERTY BY TYPE AND VALUE

TYPE OF PROPERTY	, r	MONETARY VALUE OF PROPERT	Y STOLEN IN YOUR JURISDICTION
		STOLEN	RECOVERED
(A) Currency, Note, Etc.	01	\$2,477.596	\$47,791
(B) Jewelry & Precious Metals	02	\$2,324,131	\$69,953
(C) Clothing & Furs	03	\$911,482	\$68,517
(D) Locally Stolen Motor Vehicles	04	\$36,576,732	\$31,906,386
(E) Office Equipment	05	\$1,777,166	\$40,468
(F) Television, Radios, Stereos, Etc	06	\$3,373,165	\$87,975
(G) Firearms	07	\$152,331	\$18,155
(H) Household Goods	08	\$443,563	\$14,337
(I) Consumable Goods	09	\$315,857	\$16,767
(J) Livestock	10	\$0	\$0
(K) Miscellaneous	11	\$7,238,883	\$329,218
TOTAL	00	\$55,590,906	\$32,599,657

2002 Annual Report Committee Members

Staff Assistant Senior Heidi M. Hendricks	Editor
Sergeant Regina M. Howard	Articles
Sergeant Herman Resto	Graphs
Data Services Section	
Printing Supervisor Raymond C. Oelke	Print Supervisor
Graphic Designer II Diane F. Lardinois	Design and Layout
Production Designer William R. Bono	Production
Printer John W. Hordyk	Printing

Please visit the Milwaukee Police Department Web Site at: http://www.milwaukeepolice.org

Designed and produced by the Milwaukee Police Department — Printing Section

44